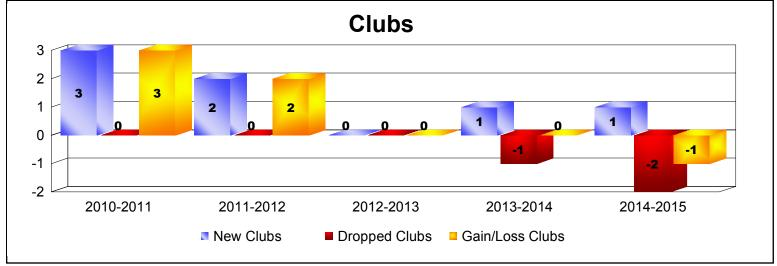
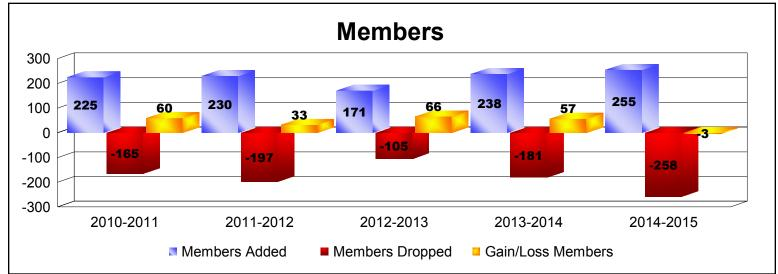
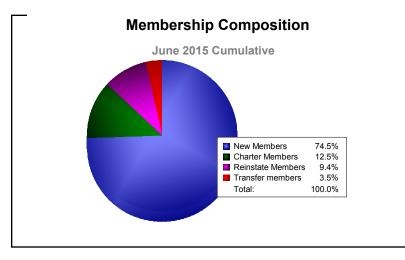
District 102 W

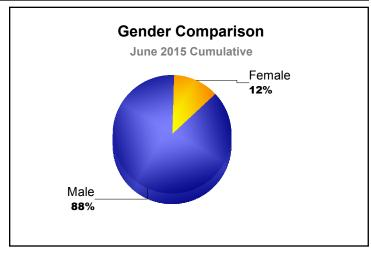
As of June 2015 Cumulative

Year	New Clubs	Dropped Clubs	Gain/ Loss Clubs	New Members	Charter Members	Reinstate Members	Transfer Members	Total Member Added	Total Members Dropped	Gain/ Loss Members
2010-2011	3	0	3	149	66	6	4	225	-165	60
2011-2012	2	0	2	177	42	1	10	230	-197	33
2012-2013	0	0	0	165	0	2	4	171	-105	66
2013-2014	1	-1	0	183	21	2	32	238	-181	57
2014-2015	1	-2	-1	190	32	24	9	255	-258	-3
Average	1	-1	1	173	32	7	12	224	-181	43









MBR0065 Page 1 of 1 7/23/2015 9:08:29AM